





# A coffee solution to suit every need

Coffee shops are increasingly driving consumer's coffee expectations. Specialty beverages are expected to be available anywhere, anytime, including in the workplace where people demand quality, choice, consistency and convenience. Designed to suit all needs, our range of stylish coffee systems are easy to operate and maintain - ensuring you can offer delicious beverages, time after time.



QUALITY INGREDIENTS



RELIABLE COFFEE MACHINE





# GROWN. RESPECTFULLY - NESCAFÉ 1938 -

#### **GROWN RESPECTFULLY**

Coffee is loved the whole world over, but if we're not careful and respectful, we could be left with empty cups. Climate change, crop diseases, water shortages and people leaving farms for cities, all threaten the future of coffee. That's why we invest more in sustainable coffee production than any other coffee brand. Today, we're seeing generations of proud, resilient coffee farming families, workers and communities around the world, rediscover their passion for growing coffee.

At NESCAFÉ, we've been building respectful relationships with our farmers for more than 80 years. The world needs a plan to help coffee continue to thrive, and we've got one. It's called Grown Respectfully.

#### WORKING TOGETHER TO MAKE FUTURES BETTER

NESCAFÉ helps farmers, communities and the planet, to ensure that our coffee is Grown Respectfully. We respect farmers by helping them grow healthier, disease-resistant, better quality coffee, which in turn, increases their incomes. We respect communities by creating opportunities for younger generations to continue their farming heritage and not leave for city prospects. And we respect our planet by creating new farming techniques that protect and conserve natural resources.

#### OUR IMPACT AND COMMITMENTS

Grown Respectfully is the largest coffee sustainability programme in the world, in terms of volume of Responsibly Sourced coffee and reach of farmer programmes. We're committed to invest 350 million CHF between 2010 and 2020 as part of our plan to help farmers, communities and the planet. In 2017, we received nearly 460,000 metric tonnes of Responsibly Sourced coffee, 54% of our total global volume – making us the largest user of Responsibly Sourced green coffee.



PREMIUM COFFEE SOLUTIONS



#### NESCAFÉ® Milano FUSION FTS60 E

The new NESCAFÉ® Milano FTS60 E offers up to 48 high-quality drink options, offering the best freshly ground whole roasted beans, soluble coffee and hot chocolate to satisfy everyone's taste. Option of fresh milk or skimmed powdered milk.

Ş	NESCAFÉ® Milano FTS60 E	
	Dimensions : H x W x D mm	668 / 672 422 568
	Weight (Empty)	36,4 kg
Ē	Power Supply	230 V / 50 - 60 Hz
	Power Consumption	3000 W
	Energy Rating	A+
ş	Idle Phase Measurement	17 Watt Hours
	Water Supply Pressure MIN	0.1 - 0.8 Mpa
L	Water Connection	3/8" gas
	No. of Touchscreen Recipes MAX	48
3	No. of Canister	5 (Including Coffee Beans)
	Min. Requirement	50 Cups per day

Fresh Milk Module			
Dimensions : H x W x D mm	575	237	439
Weight (Empty)	26,2 kg		
Power Supply	230 V / 50 - 60 Hz		
Power Consumption	1280 W		
Milk Container	4 L		
Power Supply Power Consumption	230 V / 50 - 60 Hz 1280 W		

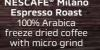
### PRODUCT OPTIONS

A range of NESTLÉ® and NESCAFÉ® products to create consistently delicious specialty beverages.



NESCAFÉ®
Superiore
100% Arabica
Whole Roasted
Coffee Beans
Rainforest Certified







NESTLÉ® Milano Skimmed Milk Powder All the goodness of fresh milk in a powder form



NESTLÉ® Alegria Hot Chocolate A cocoa powder with a sweet and smooth character



NESCAFÉ® GOLD Hazelnut Hazelnut flavoured cappuccino

#### NESCAFÉ® Milano MTS60 E COMBI

The new NESCAFÉ® Milano MTS60 E offers up to 48 high-quality drink options, offering the best freshly ground whole roasted beans, soluble coffee and hot chocolate to satisfy everyone's taste. Option of fresh milk or skimmed powdered milk.

NESCAFÉ® Milano MTS60 E				
Dimensions : H x W x D mm	666	422	599	
Weight (Empty)	34,4 kg	34,4 kg		
Power Supply	230 V / 5	0 - 60 Hz		
Power Consumption	3000 W			
Energy Rating	A+			
Idle Phase Measurement	17 Watt	Hours		
Water Supply Pressure MIN	1 - 8 bar			
Water Connection	3/8" gas	male		
No. of Touchscreen Recipes MAX	48			
No. of Canister	5 (includ	ing coffe	e beans)	
Min. Requirement	50 Cups	per day		

Fresh Milk Module			
Dimensions : H x W x D mm	575	237	439
Weight (Empty)	26,2 kg		
Power Supply	230 V /	230 V / 50 - 60 Hz	
Power Consumption	1280 W		
Milk Container	4 L		

#### PRODUCT OPTIONS

A range of NESTLÉ® and NESCAFÉ® products to create consistently delicious specialty beverages



NESCAFÉ®
Superiore
100% Arabica
Whole Roasted
Coffee Beans
Rainforest Certified



NESCAFÉ® Espresso A blend of Arabica and Robusta Whole Roasted Beans



NESCAFÉ® Milano Espresso Roast 100% Arabica freeze dried coffee with micro grind



NESTLE® Milano
Skimmed Milk Powder
All the goodness
of fresh milk in a
powder form



NESTLÉ® Alegria Hot Chocolate A cocoa powder with a sweet and smooth character



NESCAFE.

Fresh. Delicious. Sustainable.



# NESCAFÉ® Milano 860

The NESCAFÉ® Milano 860 offers up to 8 high-quality drink options, offering the best soluble coffee, Rooibos tea and hot chocolate to satisfy everyone's taste.

NESCAFE® Milano 860			
Dimensions : H x W x D mm	660	460	620
Weight (Empty)	35.8 kg		
Power Supply	110 or 230 V / 50 - 60 Hz		
Power Consumption	1400 - 1700 W		
Water Supply Pressure MIN	1 - 8 bar		
Water Connection	3/4"		
No. of Beverage Selections MAX	8		
No. of Canister	4 - 5		
Min. Requirement	50 Cups	per day	

**OPTIONS** 

PRODUCT A range of NESTLÉ® and NESCAFÉ® products to create consistently delicious specialty beverages.



NESCAFÉ Milano® Espresso Roast 100% Arabica freeze dried coffee with micro grind





NESTLÉ® Alegria Hot Chocolate A cocoa powder with a sweet and smooth character



NESCAPÉ Milano

NESCAFÉ® GOLD Hazelnut Hazelnut flavoured cappuccino



NESTEA® Rooibos Instant black Rooibos tea

# NESCAFÉ.

MAINSTREAM COFFEE SOLUTIONS

BETT

BBBB

1111

#### **NESCAFÉ®** Alegria Fusion FTP30

The NESCAFÉ® Alegria Fusion FTP30 offers up to 24 high-quality drink options, offering the best soluble coffee, hot chocolate and Rooibos tea to satisfy everyone's taste.

NESCAFE® Alegria Fusion	FTP30			
Dimensions : H x W x D mm	567	567 318		
Weight (Empty)	23 kg			
Power Supply	230 V / 5	50 - 60Hz		
Power Consumption	1400 W			
Water Supply Pressure MIN	0.1 - 0.8 MPa			
Water Connection	3/8 gas			
No. of Touchpad Recipes MAX	MAX 12 5			
No. of Canister				
Min. Requirement 30 Cups per da				

#### **PRODUCT OPTIONS**

A range of NESTLÉ® and NESCAFÉ® products to create consistently delicious specialty beverages.



NESCAFÉ® Alegria Intense 100% Robusta freeze dried coffee



NESTLÉ® Alegria Skimmed Milk Powder All the goodness of fresh milk in a powder form



NESTLÉ® Alegria Hot Chocolate A cocoa powder with a sweet and smooth character



NESCAFÉ® GOLD Hazelnut Hazelnut flavoured cappuccino



**NESTEA®** Rooibos Instant black Rooibos tea

#### NESCAFE.

# NESCAFÉ® Alegria 860

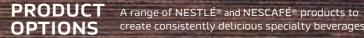
The NESCAFÉ® Alegria 860 offers up to 8 high-quality drink options, offering the best soluble coffee, hot chocolate and Rooibos tea to satisfy everyone's taste.

3	NESCAFÉ® Alegria 860			
	Dimensions : H x W x D mm	615	460	620
	Weight (Empty)	35 kg		
	Power Supply	230 V / 50 - 60 Hz 1400 - 1700 W 1 - 8 bar		
	Power Consumption			
	Water Supply Pressure MIN			
	Water Connection	3/4"		
	No. of Beverage selections MAX	8		
E	No. of Canister	6		
	Min. Requirement	50 Cups	per day	





NESCAFÉ



create consistently delicious specialty beverages.



NESCAFÉ® Alegria Intense 100% Robusta freeze dried coffee



NESTLÉ® Alegria Skimmed Milk Powder All the goodness of fresh milk in a



NESTLÉ® Alegria Hot Chocolate A cocoa powder with a sweet and smooth character



NESCAFÉ® GOLD Hazelnut Hazelnut flavoured cappuccino



**NESTEA®** Rooibos Instant black Rooibos tea

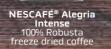
HIGH VOLUME COFFEE SOLUTIONS

#### NESCAFÉ® Luce X2

The NEW NESCAFÉ® Luce X2 offers up to 24 high-quality drink options, offering the best soluble coffee, hot chocolate, Milo and Rooibos tea to satisfy everyone's taste.

	NESCAFÉ® Luce X2			
	Dimensions : H x W x D mm	1830	640	705
	Weight (Empty)	145 kg		
	Power Supply	230 V / 5	50 Hz	
	Power Consumption	1700 W		
į	Water Supply Pressure MIN	1 - 8 bar		
	Water Connection	3/8"		
į	No. of Touchscreen Recipes MAX	24		
	No. of Canister	8		
	Min Peguirement	100 Cups	ner day	

# OCups per day INTENSE NESCAFE Alegria OR





**NESCAFÉ® Classic** Double filter, full flavour



NESCAFE

通過 田田 田田

NESCAFE

---

NESCAFÉ® Ricoffy Share the fresh, smooth taste - a truly South African brand since 1952



PRODUCT OPTIONS

A range of NESTLÉ®

and NESCAFÉ® products to create consistently delicious specialty beverages.

NESTLÉ® Alegria Skimmed Milk Powder All the goodness of fresh milk in a powder form



NESTLÉ® Alegria Creamer Rich and creamy smooth taste in every cup



NESTLÉ® Alegria Hot Chocolate A cocoa powder with a sweet and smooth character



NESTLÉ® Milo Malt energy drink



NESTEA® Rooibos Instant black Rooibos tea



NESCAFE.

NESCAFÉ® GOLD Hazelnut Hazelnut flavoured cappuccino









# NESCAFÉ® Ricoffy Lioness

The NESCAFÉ® Ricoffy Lioness offers up to 8 high-quality drink options, offering the best soluble coffee from a truly South African brand, hot chocolate and Rooibos tea to satisfy everyone's taste.

NESCAFÉ® Ricoffy Lioness			
Dimensions : H x W x D mm	520	390	450
Weight (Empty)	44 kg		
Power Supply	100 or 230 V / 50 - 60 H		
Power Consumption	1350 W 1 - 8 bar 3/8" or 3/4" external		
Water Supply Pressure MIN			
Water Connection			
No. of Beverage Selections MAX	8		
No. of Canister	3 - 6		
Min. Requirement	50 Cups	per day	
	Dimensions: H x W x D mm  Weight (Empty)  Power Supply  Power Consumption  Water Supply Pressure MIN  Water Connection  No. of Beverage Selections MAX  No. of Canister	Dimensions: H x W x D mm 520  Weight (Empty) 44 kg  Power Supply 100 or 2:  Power Consumption 1350 W  Water Supply Pressure MIN 1 - 8 bar  Water Connection 3/8" or 3  No. of Beverage Selections MAX 8  No. of Canister 3 - 6	Dimensions : H x W x D mm         520         390           Weight (Empty)         44 kg           Power Supply         100 or 230 V / 50 ·           Power Consumption         1350 W           Water Supply Pressure MIN         1 - 8 bar           Water Connection         3/8" or 3/4" exter           No. of Beverage Selections MAX         8           No. of Canister         3 - 6





PRODUCT A range of NESTLÉ® and NESCAFÉ® products to create consistently delicious specialty beverages.



NESCAFÉ® Ricoffy Share the fresh, smooth taste - a truly South African brand since 1952



NESTLÉ® Alegria Creamer Rich and creamy smooth taste in every cup



NESTLÉ® Alegria Hot Chocolate A cocoa powder with a sweet and smooth



**NESTEA®** Rooibos Instant black Rooibos tea



NESCAFÉ® GOLD Hazelnut Hazelnut flavoured cappuccino

### NESCAFÉ® Lioness

The NESCAFÉ® Lioness offers up to 8 high-quality drink options, offering the best soluble coffee, hot chocolate and Rooibos tea to satisfy everyone's taste.

NESCAFÉ® Lioness				
Dimensions : H x W x D mm	520	390	450	
Weight (Empty)	44 kg 100 or 230 V / 50 - 60 Hz 1350 W			
Power Supply				
Power Consumption				
Water Supply Pressure MIN	1 - 8 bar			
Water Connection	3/8" or 3	3/4" exter	nal	
No. of Beverage Selections MAX	AX 8 3 - 6 50 Cups per day			
No. of Canister				
Min. Requirement				



#### **PRODUCT OPTIONS**

A range of NESTLÉ® and NESCAFÉ® products to create consistently delicious specialty beverages.



**NESCAFÉ®** Classic Double filter, full flavour



NESTLÉ® Alegria Creamer Rich and creamy smooth taste in every cup



NESTLÉ® Alegria Hot Chocolate A cocoa powder with a sweet and smooth character



NESTEA® Rooibos Instant black Rooibos tea



NESCAFÉ® GOLD Hazelnut Hazelnut flavoured cappuccino

#### NESCAFE.

## NESCAFÉ® Ricoffy Spectra

The NESCAFÉ® Ricoffy Spectra offers up to 4 high-quality drink options, offering the best soluble coffee from a truly South African brand, and hot chocolate to satisfy everyone's taste.

3	NESCAFÉ® Ricoffy Spectra				
ē	Dimensions : H x W x D mm	600	285	490	
	Weight (Empty)	22 kg			
	Power Supply	230 V / 50 Hz			
	Power Consumption	1750 W			
	Water Supply Pressure MIN	1 - 8 bar			
	Water Connection	3/8"			
5	No. of Beverage Selections MAX	4			
1	No. of Canister	3			
	Min. Requirement	20 Cups	per day		



**OPTIONS** 

PRODUCT A range of NESTLÉ® and NESCAFÉ® products to create consistently delicious specialty beverages.



**NESCAFÉ®** Ricoffy
Share the fresh, smooth
taste - a truly South
African brand since 1952 Nestle

NESTLÉ® Alegria Creamer Rich and creamy smooth taste in every cup



NESTLÉ® Alegria Hot Chocolate A cocoa powder with a sweet and smooth character

#### NESCAFE.

#### NESCAFÉ® Spectra

The NESCAFÉ® Spectra offers up to 4 high-quality drink options, offering the best soluble coffee and hot chocolate to satisfy everyone's taste.

NESCAFÉ® Spectra			
Dimensions : H x W x D mm	600	285	490
Weight (Empty)	23 kg		
Power Supply	230 V / 50 Hz		
Power Consumption	1750 W		
Water Supply Pressure MIN	1 - 8 bar		
Water Connection	3/8"		
No. of Beverage Selections MAX	4		
No. of Canister	3		
Min. Requirement	20 Cups	per day	



#### PRODUCT OPTIONS

A range of NESTLÉ® and NESCAFÉ® products to create consistently delicious specialty beverages.



NESCAFÉ® Classic Double filter, full flavour



**NESTLÉ® Alegria Creamer**Rich and creamy

smooth taste in every cup



NESTLÉ® Alegria Hot Chocolate A cocoa powder with a sweet and smooth character

#### lechnical and Commercial Services

Our **Service Support** is designed with your needs in mind. A dedicated team of experts will provide technical and commercial support:



Machine Provision and Financing



Machine Installation



Staff Training



Telemetry



Machine Preventative Maintenance



Machine Corrective Maintenance



Quality Assurance